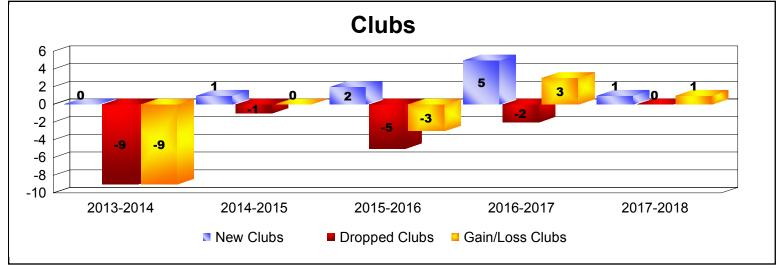
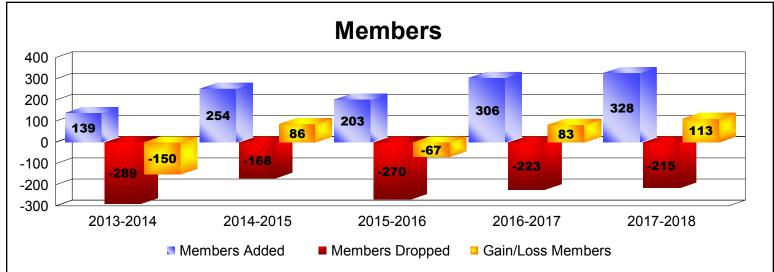
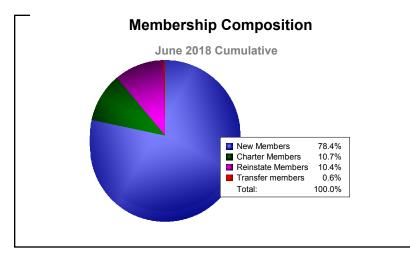
District LA 6

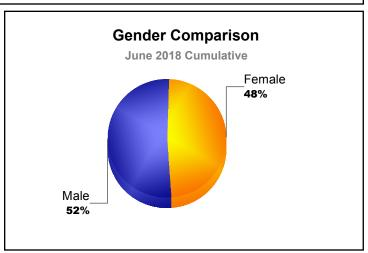
As of June 2018 Cumulative

Year	New Clubs	Dropped Clubs	Gain/ Loss Clubs	New Members	Charter Members	Reinstate Members	Transfer Members	Total Member Added	Total Members Dropped	Gain/ Loss Members
2013-2014	0	-9	-9	133	0	3	3	139	-289	-150
2014-2015	1	-1	0	205	22	22	5	254	-168	86
2015-2016	2	-5	-3	133	52	10	8	203	-270	-67
2016-2017	5	-2	3	165	118	21	2	306	-223	83
2017-2018	1	0	1	257	35	34	2	328	-215	113
Average	2	-3	-2	179	45	18	4	246	-233	13









MBR0065 Page 1 of 1 8/27/2018 9:21:50AM